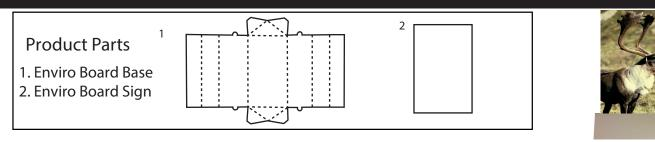
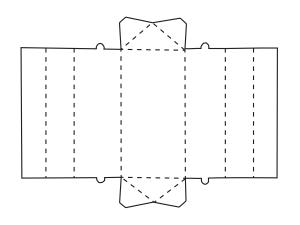
Enviro Board Display



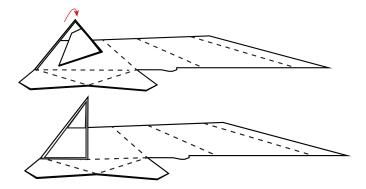
Step 1 Lay the Enviro Board Base (1) flat on the floor.



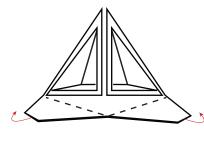
Step 2

Fold each section of the Enviro Board Base along scored lines. Repeat on the other side.

When both sides are folded it should look like step 3.



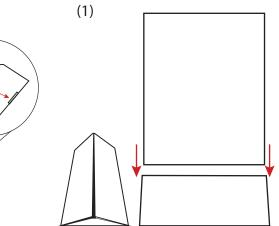
Step 3 Fold the flaps on the end of the display base along scored lines inward.



Step 4

Fold the ends of the display base up, inserting the folded flaps into the main section, and secure the tabs on the main sections into the slots on the ends. Step 5

Insert Enviro Boad Sign (2) into the top slot of the assembled Enviro Board Base



Storage & Care

Keep in dry and uncluttered environment to prevent damage to base or graphic.